HUNTER LAKE ELEMENTARY

2023-2024 SCHOOL PERFORMANCE PLAN



Student Success Goal

A PRIORITY GOAL of Hunter Lake is to raise the number of students in the Hispanic/English Learners (EL) Population and students with an Individualized Education Plan (IEP) who are proficient as measured by the SBAC (Level 3 or 4 proficiency) by at least 3 percentage points in both math and ELA.

To support students to achieve this goal, we will:

- 1. Utilizing GLAD strategies
- 2. Specially targeted ELs and IEP students who will receive targeted Tier 3 instruction in small groups and iReady-leveled instruction in both math and reading in after-school tutoring.

Student, Staff, and Family Partnerships Goal

The FOCUSED GOAL of Hunter Lake is to decrease the number of students who are chronically absent this year from 21% to under 18% as measured by district attendance goals in Infinite Campus.

To support students and families to achieve this goal, we will:

- 1. Restorative Circles conducted by the counselor and staff
- 2. Attendance Contest schoolwide
- 3. DOJO messages when students are absent to inform them what was missed regarding instruction and work.

Resources for Parents and Families

Quick Tips for Parents and Families

Get involved! Contact the secretary for information about volunteering with our school.

Stay connected! Let the front office know if your phone number, email, or home address has changed.

Know your child's teachers! We are here to support your child's learning journey.

Resource Links

Infinite Campus Parent Portal

See your child's grades, assignments, attendance information and important updates

www.washoeschools.net/ICparent

Family Resource Centers

Basic needs assistance, resource referrals, and help with accessing services like SNAP

www.washoeschools.net/FRC

Care Solace

Free and confidential help to access mental health care providers in your community

www.washoeschools.net/Care

Hunter Lake Elementary





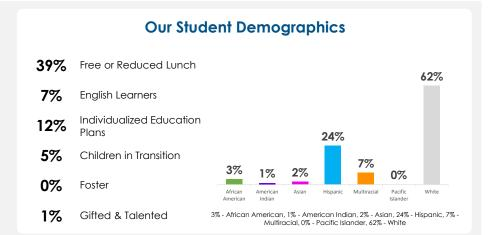
OUR WCSD PROMISE

We will know every student by NAME, STRENGTH AND NEED so they graduate prepared for the future they choose and we will deliver on this promise in partnership with our FAMILIES and COMMUNITY.



Total Enrollment

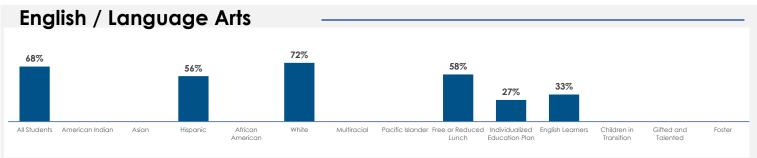
307



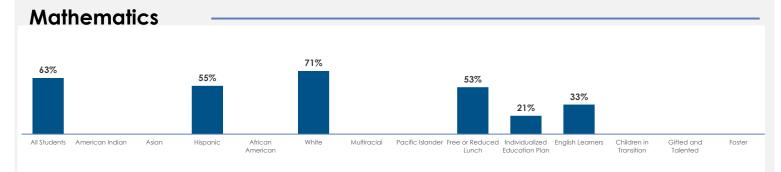


Smarter Balanced Assessment Percent Achieving 'At or Above' Standard





English / Language Arts: Percentage achieving "At or Above" standard (2022-2023): 68% - All Students, * - American Indian, * - Asian, 56% - Hispanic, * - African American, 72% - White, * - Multiracial, * - Pacific Islander, 58% - Free or Reduced Lunch, 27% - Individualized Education Plan, 33% - English Learners, * - Children in Transition, * - Gifted and Talented, * - Foster



Mathematics: Percentage achieving "At or Above" standard (2022-2023): 63% - All Students, * - American Indian, * - Asian, 55% - Hispanic, * - African American, 71% - White, * - Multiracial, * - Pacific Islander, 53% - Free or Reduced Lunch, 21% - Individualized Education Plan, 33% - English Learners, * - Children in Transition, * - Gifted and Talented, * - Foster



47%

Percentage of students achieving 'At or Above' Standard



21%

Percentage of students missing 10% or more of school days

Scan to see more data!



^{*} Data are intentionally left blank when the student population that makes up the data point are less than 10 (N < 10).